

Park Station Newsletter



Thursday, June 30, 2022





Captain Chris Pedrini Commanding Officer Park Station

Inside this issue:

Captain's Message	1
Community Meeting	2
Crime Stats	3-5
Crime Maps	6-9
Bias-Free Policing	10-14
SFPAL Youth Programs	15
SFPD Cadet Program	16
ALERT Team	1 <i>7</i>
SFPD Surveys	18
Safety Tips	19-22
Bike Information	23
SFPD Recruitment	24-25
Definitions	26-27
Resources	28-31

Captain's Message

Hello Park District Residents.

On Wednesday, June 22, 2022, at approximately 9:56 a.m. San Francisco Police officers responded to the MUNI Forest Hill Station regarding a report of a shooting. Officers arrived on scene and discovered the train left the station. Officers were informed that the train was headed to the Castro MUNI Station. Officers responded to Castro Station where they located two victims on a MUNI train. Officers rendered aid and summoned medical attention. One victim, a 70-year-old male, was transported to Zuckerberg San Francisco General Hospital with non-life-threatening injuries. Despite life saving measures by personnel from the San Francisco Fire Department, the second victim, a 27-year-old male, was pronounced deceased at the scene. Investigators from the San Francisco Police Department Homicide Detail are leading the investigation.

Through the course of the investigation SFPD officers were able to identify the suspect. The SFPD Homicide Detail investigators developed the probable cause to obtain search and arrest warrants for the homicide suspect.

On Thursday, June 23, 2022, at approximately 7:50 p.m. San Francisco Police officers and investigators served the search and arrest warrants on the 1000 block of Power Ave. in Pittsburg, CA. With the assistance of the Pittsburg Police Department, the SFPD Tactical Team and additional SFPD resources the suspect was taken into custody without further incident. The suspect identified as 26-year-old male, Javon Green, was transported to San Francisco where he was booked on the arrest warrant for the charges of homicide (187(a) PC), carrying a concealed firearm (25400(a)(2) PC), and using a firearm in the commission of a felony (12022.5(a) PC).

Although an arrest has been made anyone with information regarding this investigation is asked to call the SFPD Tip Line at 1-415-575-4444 or Text a Tip to TIP411 and begin the text message with SFPD. You may remain anonymous.

The SFPD would like to assure community members and visitors that this incident appears to be isolated, and we do not believe it is related to Pride festivities or was targeting any group or community. SFPD Incident # 220408694

Best regards, Captain Christopher Pedrini



Next Community
Meeting:
Wednesday,
July 20, 2022
6:30PM - 8:00PM
See page 2 for more
information

Please follow the below link to subscribe to our newsletter list: http://sanfranciscopo-lice.org/park-newsletters
Please follow us on Twitter Spark.

Please follow the below link to SFPD Chief Scott's message: http://sanfranciscopolice.org/chief-police

COMMUNITY MEETING

Wednesday, July 27, 2022

6:30 PM- 8:00 PM

Via Zoom

Link and information to follow in coming weeks

ROBBERY AND AGGRAVATED ASSAULT

(1 reported incident of robbery occurred from 06/20/22 to 06/26/22) **ROBBERIES**

CASE NO.	INCIDENT TYPE	DATE / TIME	LOCATION	SUSPECT DESC	SUSPECT VEH
220411089	03074 - Robbery, W/ Force	06/23/2022 10:00:00	1900 BLOCK HAYES	BF 5'0 118 BLK/BRN	N/A
220416829	03044 - Robbery, Chain Store, W/ Force	06/25/2022 16:08:00	1700 BLOCK FULTON	BM 5'6 150 BLK/BRN	UNKNOWN

(1 reported incident of aggravated assaults occurred from 06/20/22 to 06/26/22) **AGGRAVATED ASSAULTS**

CASE NO.	INCIDENT TYPE	DATE / TIME	LOCATION	SUSPECT DESC	SUSPECT VEH
220405731	04011 - Assault, Aggra- vated, W/ Gun	06/21/2022	UNIT BLOCK LAGUNA	НМ	WHI 4-DR SE- DAN
220408694	04011 - Assault, Aggra- vated, W/ Gun	06/22/2022 09:56:00	300 BLOCK LAGUNA HONDA	BM 5′7 170	N/A
220414378	04013 - Assault, Aggra- vated, W/ Other Weap- on	06/24/2022 16:09:00	UNIT BLOCK SCOTT	AM 5'9 150 BLK/UNK	N/A
220414867	04012 - Assault, Aggra- vated, W/ Knife	06/24/2022 20:13:00	1300 BLOCK HAIGHT	WF 5'5 130 BLN/BRO DOB: 12/04/95	N/A

Definitions for abbreviations

UNK/U =	UNKNOWN
s =	SUSPECT
M =	MALE
F =	FEMALE
W =	WHITE
B =	BLACK
A =	ASIAN
H =	HISPANIC
N/A =	NOT APPLICABLE

Park Station weekly statistics for the week of June 6th to June 12th

677	Calls for Service (A, B, & C)
56	Incident Reports
4	Burglaries
0	Commercial Burglaries
16	Auto Burglaries
1	Robberies
1	Aggravated Assaults
2	Felony Arrest
2	Misdemeanor Arrest

THEFT FROM VEHICLE

Theft from Vehicle: (16 reported incidents of auto burglary occurred from 06/20/22 to 06/26/22) <u>AUTO BURGLARIES</u>

CASE NO.	INCIDENT TYPE	DATE / TIME	LOCATION	SUSPECT DESC	SUSPECT VEH		
220405151	06243 - Theft, From Locked Vehicle, \$200-\$950	06/20/2022 18:00:00	CLAYTON/HAIGHT	UNKNOWN	CA 8DXD016 BLK HONDA 4-DR		
220409705	06244 - Theft, From Locked Vehicle, >\$950	06/22/2022 14:20:00	500 BLOCK TWIN PEAKS	UNKNOWN	UNKNOWN		
220418176	06241 - Theft, From Locked Vehicle, <\$50	06/25/2022 22:30:00	2100 BLOCK HAYES	UNKNOWN	UNKNOWN		
220418455	06242 - Theft, From Locked Vehicle, \$50-\$200	06/26/2022 10:30:00	1600 BLOCK HAIGHT	UNKNOWN	UNKNOWN		
220419011	06244 - Theft, From Locked Vehicle, >\$950	06/26/2022 12:00:00	SANCHEZ/ 14 TH	UNKNOWN	UNKNOWN		
226105773	06244 - Theft, From Locked Vehicle, >\$950	06/20/2022 11:00:00	CLAYTON/HAIGHT	UNKNOWN	UNKNOWN		
226105795	06224 - Theft, From Unlocked Vehicle, >\$950	06/20/2022 03:00:00	UNIT BLOCK CENTRAL	UNKNOWN	UNKNOWN		
226105808	06244 - Theft, From Locked Vehicle, >\$950	06/20/2022 03:30:00	NANCY PELOSI	UNKNOWN	UNKNOWN		
226105949	06244 - Theft, From Locked Vehicle, >\$950	06/20/2022 18:00:00	1500 BLOCK WALLER	UNKNOWN	UNKNOWN		
226105999	06244 - Theft, From Locked Vehicle, >\$950	06/21/2022 16:00:00	2100 BLOCK OFARRELL	UNKNOWN	UNKNOWN		
226106000	06244 - Theft, From Locked Vehicle, >\$950	06/22/2022 02:10:00	100 BLOCK ALPINE	UNKNOWN	UNKNOWN		
226106050	06244 - Theft, From Locked Vehicle, >\$950	06/22/2022 18:15:00	1500 BLOCK HAIGHT	UNKNOWN	UNKNOWN		

BURGLARY

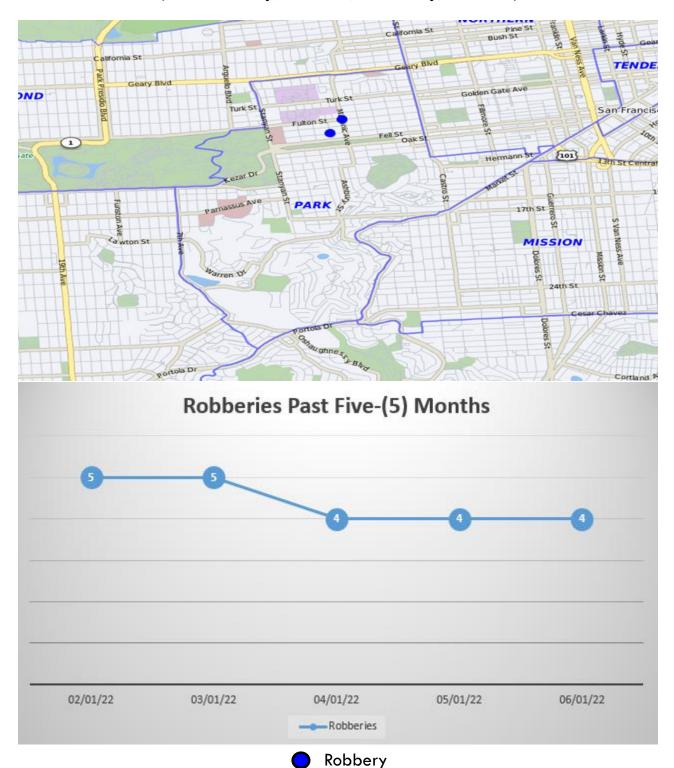
Burglary Incidents

(4 reported incidents of burglary occurred from 06/20/22 to 06/26/22)

BURGLARIES

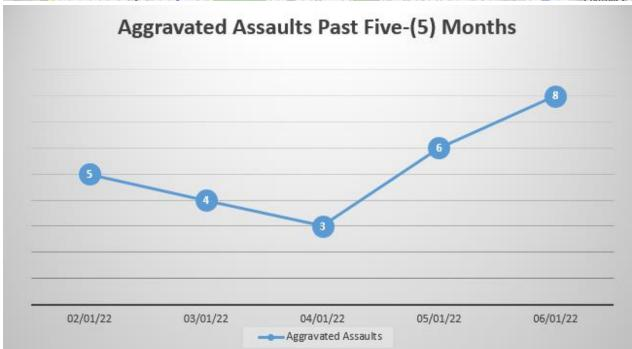
CASE NO.	INCIDENT TYPE	DATE / TIME	LOCATION	SUSPECT DESC	SUSPECT VEH
220410724	05012 - Burglary, Apartment House, Att. Forcible Entry	06/23/2022 04:35:00	UNIT BLOCK ALPINE	вм	N/A

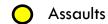
Robberies that occurred in the Park District (from Monday, 06/20/22, to Sunday, 06/26/22)



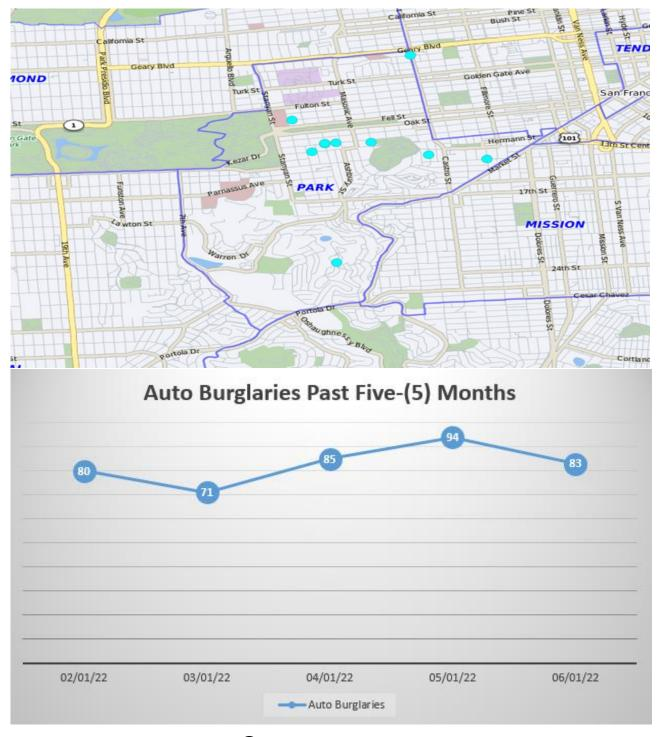
Assaults that occurred in the Park District (from Monday, 06/20/22, to Sunday, 06/26/22)





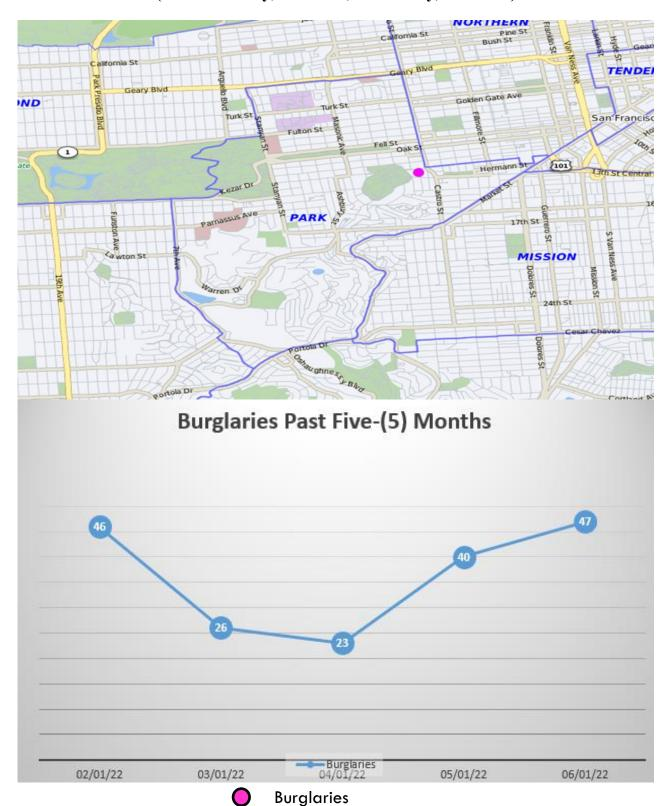


Auto Burglaries that occurred in the Park District (from Monday, 06/20/22, to Sunday, 06/26/22)



Auto Burglaries

Burglaries that occurred in the Park District (from Monday, 06/20/22, to Sunday, 06/26/22)



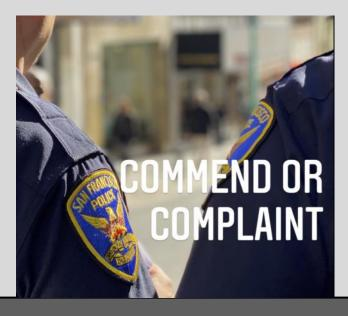
BIAS-FREE POLICING

Information for Discussion:

- 1. There are two Department General Orders (DGOs) regarding how to file a complaint against sworn and non-sworn members of the SFPD (DGO 2.04 Citizen Complaints against Officers, DGO 2.05 Citizen Complaints against Non-Sworn Members). If you would like to file a complaint and have a question about to do so after reviewing the text of the DGOs, please contact any district station, where personnel will be happy to walk you through the process.
- 2. If you would like to <u>commend a police officer</u> for exemplary work, follow the hyperlink and choose the option that best suits your taste.
- 3. If you would like to <u>file a complaint about a police officer</u> with the Department of Police Accountability (DPA), please follow the link and use the method that is easiest for you.
- a. The above link regarding filing a complaint also provides you with links to <u>DGO 2.01 General Rules of Conduct</u>, <u>DGO 2.04 Citizen Complaints against Officers</u>, <u>DGO 2.05 Citizen Complaints against Non-Sworn Members</u>, and <u>DGO 2.07 Discipline Process for Sworn Officers</u> if you would like to reference those resources before or after you make a complaint.
- b. The DPA maintains <u>monthly statistical reports</u>, <u>quarterly</u>, <u>and annual reports</u> on its cases and their outcomes. The information is available on its <u>website</u>.
- 4. If you are interested in reviewing the results of <u>quarterly Disciplinary Review Board reports</u> as presented to the Police Commission, the information is available on the Police Commission website.
- 5. On 08/21/2020 the SFPD re-affirmed its commitment to serve the community of San Francisco without bias by updating DGO 5.17 Bias-Free Policing Policy. The SFPD is dedicated to guaranteeing that every person is afforded equal protection under the law. The SFPD's policy is one of the first to incorporate training on "bias by proxy," and explains the best practices to ensure that bias does not affect how its members interact with the community.

BIAS-FREE POLICING

- 6. The Media Relations Unit posts links on Facebook and Twitter quarterly to remind everyone of our whistleblower policy.
- 7. The SFPD is committed to serving the youth in our community, and has created a <u>"Youth Know Your Rights" brochure</u> to explain how it has updated its policies regarding interacting with juveniles. The forms are available in English, Spanish, Chinese, Russian, Vietnamese, and Tagalog. Further information about the SFPD's policies regarding juveniles may be found in <u>DGO 7.01 Policies and Procedures for Juveniles:</u>
 <u>Detention, Arrest, and Custody</u>.
- 8. Commonly searched for reports:
- a. Use of Force Statistics
- b. Early Intervention System Reports
- c. Firearm Discharge Review Board Quarterly Reports
- d. Internal Affairs Division and Police Commission Sustained Complaints
- e. Demographics of Sworn Members
- 9. Officer-involved shootings (OIS) are complex incidents that are investigated by several different agencies. Prior to May 4, 2019, officer-involved shootings were investigated by the SFPD Homicide Detail, the San Francisco District Attorney's Office, and the SFPD Internal Affairs Division. After that date, the San Francisco District Attorney's Office Independent Investigations Bureau (IIB) replaced the SFPD Homicide Detail as the lead in OIS investigations while the SFPD Investigative Services Detail (ISD) is responsible for examining any ancillary crimes associated with the OIS and assisting the IIB as necessary.
- a. The SFPD is committed to transparency in the wake of an OIS, which is why the Media Relations Unit has an established a <u>protocol for response after an OIS</u>. Media Relations also publishes links on SFPD social media accounts to <u>quarterly updates</u> on OIS investigations.
- b. The SFPD publishes <u>historical data on past OIS</u> incidents.



Park Police Station





Everyone deserves to be treated fairly.

SFPD officers undergo Implicit Bias & Procedural Justice training. Our goal is ensure fair, impartial community policing.

We're dedicated to providing Safety With Respect for All.

Learn about our ongoing efforts to eliminate bias and increase accountability at sanfranciscopolice.org/bias-free.





Todos merecemos ser tratados con justicia.

Los oficiales de SFPD se someten a entrenamiento de imparcialidad y justicia procesal. Nuestro objetivo es garantizar policía comunitaria justa y imparcial.

Estamos dedicados a brindar seguridad con respeto para todos.

Conozca nuestros esfuerzos para eliminar el sesgo y elevar la responsabilidad en: sanfranciscopolice.org/bias-free.





每個人都應該得到公平的對待。

SFPD

官員接受不偏不倚的程序及正義 培訓。我們的目標是確保公平 公正的警務。

我們致力提供所有安全及尊重。

想了解更多地消除偏見並增加問責制,

請上網到我們的網站 sanfranciscopolice.org/bias-free。

SFPAL PROGRAM

San Francisco Police Activities League



We offer the following programs to SF youth:

- · Fishing
- Flag Football
- SFPAL 49ers
 Football & Cheer
- · Jiu-jitsu
- CrossFit
- Law Enforcement Codets
- Virtual Chess
- Virtual Art

Building Community through Youth Sports and Healthy Activities









For More information or registration visit our website a sfpal.org



SFPAL PO Box 31114 San Francisco, CA 94131

SFPD LAW ENFORCEMENT CADET PROGARM



San Francisco Police Activities League



LAW ENFORCEMENT CADETS

-Gain leadership and career skills
-Character development
-Community Service
-Internship at SFPD stations/Bureaus

4-Week summer training

Minimum qualifications:

- -14 20 years old
- Reside or attend school in San Francisco
 - Enrolled in high school/college
 - Have and maintain a 2.0 GPA
- Pass SFPD criminal history background check

Would you like to learn more about the program or SFPAL?
Please visit our website @sfpal.org or contact our office (415) 401-4666





SFPD Auxiliary Law Enforcement Response Team Program

SAN FRANCISCO POLICE DEPARTMENT

AUXILIARY LAW ENFORCEMENT RESPONSE TEAM







Are you someone who in interested in disaster preparedness and want to help out your community while working hand in hand with Law Enforcement? If so, then the SFPD Volunteer Program, ALERT, is for you!

The San Francisco Police Department's Volunteer Program, ALERT, is a volunteer citizen disaster preparedness and community engagement program. The ALERT program trains members of the public to assist Law Enforcement in essential tasks after a major disaster, and in other identified non-disaster activities. Such tasks may include traffic control, working with other city agencies and community outreach. Volunteers must be 16 years of age, live, work, or attend school in San Francisco.

How to Become an ALERT Volunteer

- ✓ Contact ALERT Program Coordinator to express interest sfpdalert@sfgov.org or call 415-558-5545
- ✓ Pass the DOJ/FBI Background clearance (required every 4 years while you remain an active ALERT Member)
- √ Sign up and complete the two-day new member training and one day Field Training







SFPD SURVEYS



Help Us Improve

Take Our Surveys.

The San Francisco Police Department is committed to excellence in law enforcement and is dedicated to the people, traditions, and diversity of our City. Our mission is to provide service with understanding, response with compassion, performance with integrity and law enforcement with vision.

As part of our ongoing outreach to engage with the community and measure our success, the Department has created a community survey link to obtain valuable community feedback, which will assist the Department in the development of our strategies to meet the needs of the community.

The Department has developed a Foot Beat/Bike Patrol survey to gather valuable community feedback on the effectiveness of the Foot Beat/Bicycle Patrol, as it relates to community policing and crime strategies and an Implicit Bias survey to measure progress in the Department's commitment to impartial policing and procedural justice.

Please take the time to fill out the Foot Beat/Bicycle and Implicit Bias surveys. If you have already filled out a survey, thank you! Your response will help SFPD better serve our City and continue to support our community through Safety with Respect.

SFPD Foot and Bike Patrol Survey https://www.surveymonkey.com/r/footbeat

SFPD Implicit Bias Survey San Francisco Police Department Implicit Bias Survey (surveymonkey.com)

RESIDENTIAL SAFETY TIPS



Whether you live in a single family home, condo, or a large apartment complex in San Francisco, there are a number of ways you can keep your residence safe and secure. Working together as a community with your neighbors and building management can significantly improve your residential safety.

7 Residential Safety Tips



- Garage: When entering or leaving the garage, watch to ensure door shuts completely. Lock stored bikes to a sturdy rack.
- Car: Always lock your vehicle when parked in your garage and remove all valuables. Never leave garage door opener in your vehicle when parked outside your home.
- Spare Key: Never hide spare keys. If you need to have a spare key available, leave it with a trusted neighbor.

- Open Buzzer: When a visitor rings your bell, confirm who it is by intercom before you grant them access. Similarly, never let strangers follow you through the front door.
- Security Cameras & Alarm Systems: Cost effective tools for preventing crime and identifying criminals.
- Continuous Light Timers: Installing timers on the exterior of your residence is an effective and energy efficient way to deter criminal activity.
- Doors/Windows: Always keep doors and windows locked.

Door and Window Safety

Doors:

- . Should be made of solid wood or metal
- Have a single cylinder deadbolt lock and a 1-inch bolt
- Have a front door viewer or peep hole with a 180-degree range
- · Clearly display unit number

Windows:

- Replace if glass is cracked and replace all damaged or missing locks
- Ground level windows should be burglary resistant: consider purchasing windows with reinforcement wire, laminate, or tempered glass
- Polycarbonate plastic or metal grates can be installed over existing ground level windows
- Windows above ground level are not considered secure: if used for ventilation, lock in position and keep open no more than 3 inches

SAFE SAFETY AWARENESS FOURTYONE

sfsafe.org

San Francisco SAFE

Empowering Communities to Create a Safer San Francisco

- · Neighborhood Watch
- Community Organizing
- Security Assessments
- Safety Education

Keep property in good repair. Maintain visibility to your neighbors for increased safety.



PACKAGE THEFT PREVENTION



PACKAGE THEFT PREVENTION GUIDE

One rarely falls in love without being as much attracted to what is interestingly wrong with someone as what is objectively healthy

■ WON'T BE HOME?

Use the "Hold Package" option at USPS.com to have packages held at location post office for pick up. You can also arrange for neighborhoods to pick up any packages that might be delivered.

USE SPECIAL SERVICES

Use USPS special services like Signature Confirmation or Registered Mail to add a layer of security.

REQUEST NONDESCRIPT PACKAGING

When completing your online order, opt for packaging that conceals the item or select the 'gift' option to ensure package arrives in a plain box especially when ordering from a high-end store.

NETWORK WITH NEIGHBORS

Neighborhood groups on social media or community apps can provide a system for reporting suspicious activity. This is also a good way to keep your deliveries and neighborhood secure.

PORCH AREA VISIBILITY

Keep the porch area clear and visible. The more likely a would-be thief is to be seen, the more likely they are to choose another target.

CUSTOMIZE DELIVERIES

Customize deliveries by adding specific delivery instructions using USPS.com and your tracking number. You can also schedule packages to arrive when you are home or reroute packages.

DELIVER TO SECURE LOCATIONS

Send packages to secure locations such as Amazon Lockers, FedEx and UPS locations, P.O. Boxes, and local post office.

USE MODERN ALTERNATIVES

Take advantage of contemporary options like smart lockers, lockboxes, cameras, motion detection lighting, alarms like Package Guard, and services like Doorman.



GARAGE DOOR BREAK-IN PREVENTION



PREVENT GARAGE DOOR BREAK-INS

Garages can sometimes be the most vulnerable area of the home and they are often the entry point most targeted by thieves because of the easy access to the home. Here are some tips to help secure your garage and protect it from theft.





ALWAYS CLOSE YOUR GARAGE DOOR

This may seem obvious, but just drive through any residential neighborhood and you'll likely see a few wide-open garage doors. This is an invitation to burglars and at the very least, you're allowing passersby to easily view the contents of your garage.



INSTALL MOTION-SENSITIVE LIGHTS

Homes and garages with poor exterior lighting become more appealing targets for burglars. Ensure all entry points are well-lit. Constant lighting supplemented by motion sensitive lighting is best.



REINFORCE THE GLASS ON THE GARAGE DOOR

Add vinyl adhesive to reinforce garage windows. You can also opt for a frosted or translucent glass design to allow sunlight in while obscuring contents inside.



DON'T LEAVE GARAGE DOOR REMOTE IN YOUR CAR

A garage door remote is basically another key into your home and thieves won't hesitate to use it if they find it. Opt to use a remote on a



INSTALL AN INTERIOR MANUAL GARAGE DOOR LOCK

When leaving on a vacation or for extended periods of time, disconnect automatic door motor and install a manual lock.



TIE EMERGENCY RELEASE CORD

Tving your emergency release cord into a small ball will make it more difficult to reach by thieves who manage to break the garage windows.



INSTALL SURVEILLANCE CAMERAS

There should be at least 1 exterior mounted camera facing the street and registered with the D.A.'s office.



SECURE ANY VALUABLES

Keep all tools in cabinet systems with locks and be sure to hang and lock any bicycles. As much as possible, try to avoid keeping valuable items in the garage or inside vehicles.



HAVE A QUALITY, FUNCTIONING GARAGE DOOR

Garage doors should be as secure, sturdy, and well-built as your front door and should remain in good condition and tight fitting. Deadbolts should also be added to the garage-to-house door.



INSTALL INTERIOR MAIL SLOT HOOD COVER

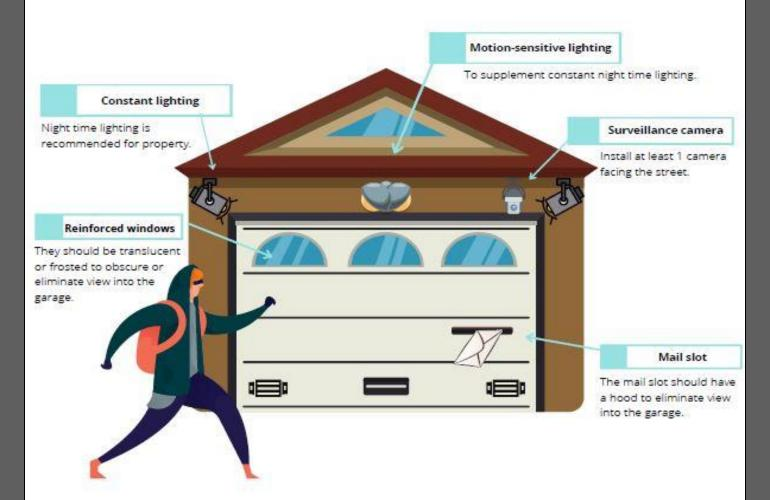
If the garage door is equipped with a mail slot, a hood cover will prevent any view into the garage and its contents, eliminating enticement to enter.

GARAGE DOOR BREAK-IN PREVENTION



PREVENT GARAGE DOOR BREAK-INS

ANATOMY OF A SAFE GARAGE



Your home is only as safe as its weakest entry point.

Your garage is an important part of your home and securing your garage is one of the most essential steps to securing your entire home. It is always recommended to regularly check and update your home's security system and safety measures.

For more information, please contact SF SAFE at (415) 553-1984 or visit sfsafe.org.

BIKE INFORMATION



YOUR BIKE HAS BEEN STOLEN. NOW WHAT?

Here's what you should do next to increase your chances of recovering your bike:

File a Police Report

You can do this in one of three ways:

- Online at sanfranciscopolice.org/reports
- Via phone by calling (415) 553-0123
- In person by going directly to your district police station

Call or Email SF SAFE

Give us a call so we can list your bike as stolen on our database. You can reach us at (415) 553-1984 or info@sfsafe.org.

Register

If you haven't done so already, register your bike at nonprofit bike registry, bikeindex.org. If you are already registered, take action to





Read Up

SF SAFE recommends ready "What to Do After Your Bike Has Been Stolen" on Medium. The article has a multitude of gems about where and how to post about your bike on social media to increase chances of recovering it.

Create a Google Alert

By creating a Google alert for bikes being sold that match the make and model of your bike, you increase your chance of finding it.

non't Recover Your Bike Yourself

If you see your bike for sale on Craigslist or OfferUpNow.com, don't try to recover it yourself. Contact SFPD directly.

Keep in Touch

If the police contact you to return your bike or if you recover it, please let us know! That way, SF SAFE can keep our files updated.



Visit www.sfsafe.org for more safety tips!

If you have any questions, please email safebikessf@sfsafe.org



SHARING THE ROAD WITH CYCLISTS

When it comes to safely sharing the road with cyclists, it's paramount for drivers to learn how to coexist.

Share the Road

When out and about, drivers need to be evermindful of sharing the road with cyclists.

Follow the 3 Foot Rule

Maintain a distance of 36 inches from cyclists whenever passing them. If possible, keep an even wider berth if there's bad weather or if in a higher speed limit zone.

Be Cautious with Kids

Kids can be unpredictable since their motor skills and decision-making faculties aren't fully developed. Be on alert when driving near schools and residential areas.

Stay Off the Horn

Sudden hoking might startle a cyclist and can cause them to swerve into traffic or off the road.

Mind Your Blind Spots

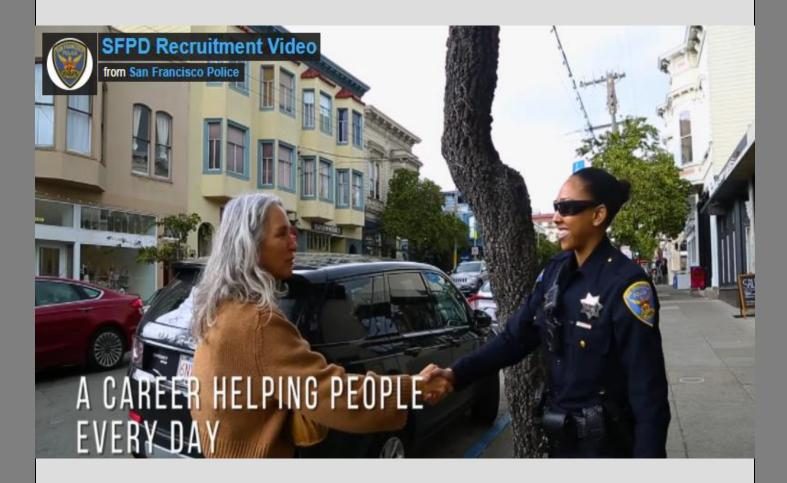
Drivers should double-check their mirrors when changing lanes, making turns, and especially before opening their car door after parking.

Be Patient

Don't tailgate a cyclist. When you need to pass one, patiently wait until it's safe to do so.



SFPD RECRUITMENT



Click on photo to watch SFPD Recruitment Video

NOW'S THE TIME

JOIN THE SFPD GO TO SEPDCAREERS.COM





Join the SFPD - and be part of San Francisco's finest!

San Francisco is a world-class city with a world-class police force. From Fisherman's Wharf to Golden Gate Park and from Nob Hill to the Tenderloin, whether we're on foot patrol, horseback, or in squad cars, investigating felonies, responding to emergencies or leading classes on public safety, we're working with you to help keep our community safe.

"The San Francisco Police Department offers qualified men and women the opportunity to make a positive difference in our citizens' daily lives. I encourage you to apply today to see how you can become one of San Francisco's finest."

- Chief William Scott

Applying is easy!

We are accepting Entry Level (Q-2) Police Officer applications. To apply please follow the 2-step process:

- 1. Apply with the City and County of San Francisco at www.jobaps.com/sf (Entry Level (Q-2) Police Officer)
- Go to <u>www.nationaltestingnetwork.com</u>, choose law enforcement and register to take the San Francisco Police Department's Written Examination*.

*As part of this process, you will need to establish an account with NTN. A fee is required to take the written examination. Candidates with demonstrated financial hardship may submit a request to have the fee waived prior to test registration. See "Candidate FAQ #27" on the NTN website (https://nationaltestingnetwork.com/publicsafetyjobs/faqs.cfm) to learn more on how to apply for a fee waiver.

Have Questions? Contact the San Francisco Police Department Recruitment Unit

1245 3rd Street, 5th Floor, San Francisco, CA 94158 Phone: 415-837-7270 Fax: 415-575-6095



joinsfpd@sfgov.org



@SFPDRecruitment

The San Francisco Police Department values diversity in its workforce, and is committed to fair and equal treatment of all applicants for employment. Discrimination on the basis of sex, race, religion, color, national origin, ancestry, disability, medical condition, marital status, sexual orientation, or other protected categories is prohibited and unlawful.

DEFINITION OF SUSPICIOUS ACTIVITY

Suspicious activity is any observed behavior that could indicate a crime-related incident has been committed, or about to be committed. Unusual items or situations: A vehicle is parked in an odd location, a package/luggage is unattended, a window/door is open that is usually closed, or other out-of-the-ordinary situations occur.

Examples of Suspicious Activity:

- An individual peering into vehicles, to try, and locate any valuables left unattended.
- An individual trying door handles to vehicles, and/or residences to gain access to the vehicle and/ or residence.
- An individual checking front doors of residences to locate any unattended packages, or individuals following delivery trucks to see where the truck is dropping off packages.



CRIME DEFINITIONS

Definitions

Robbery – Robbery is the taking of property from another by using force or by using fear.

Assault – An assault is an unlawful attempt, coupled with the present ability, to commit a violent injury on another person.

Battery - (Misdemeanor battery) is any willful and unlawful touching of another.

(Felony battery) is the use of force or violence upon the person of another that causes serious bodily injury.

*Assault is when a person swings their arm and <u>battery</u> is when that arm makes contact with another person.

Aggravated Assault – Assault upon another person with a deadly weapon or instrument other than a firearm or by any means of force likely to produce great bodily injury.

Burglary – The intent upon entry into a property to commit grand theft, petty theft, or any felony.

Grand Theft – Grand theft is theft committed when the value of the money, labor, or property taken exceeds \$950.

Petty Theft – Theft where the value of the property taken is less than \$950.

PARK STATION'S SOCIAL MEDIA

San Francisco Police Department



Connect with the SFPD and Your Community Read Our Park Station Newsletters!

Please follow the link below to subscribe to our newsletter:

http://sanfranciscopolice.org/park-newsletters

Please follow us on Twitter:

@SFPDPark

For any questions or concerns, please contact us at Park Station's email:

sfpdparkstation@sfgov.org

WHO AND WHEN TO CALL?

3-1-1: Please contact 3-1-1 when the issue is a not an emergency, yet requires City services or, if you simply have questions regarding City services. Non-emergency situations include the following examples: damage to public property, public trees that requires pruning, defective streets or sidewalks, homeless-related issues. 3-1-1 was developed to help the community inform the appropriate City agency regarding a service request.

SF 3-1-1 APP is available to use on your mobile device. Download the APP and its easy to use for many Non-emergency.

Non- Emergency San Francisco Dispatch Line: Pease call the non- emergency dispatch line (415-553-0123) when the scenario does not need immediate response from the San Francisco Police Department. For example, if there is a loud party, a group of loud juveniles loitering in front of your residence, noise complaints, doubled parked vehicles, suspicious activities, or a homeless/nuisance related issue. The non-emergency line is for situations that require the police, but do not require an immediate police response.

9-1-1, please call 9-1-1 immediately if there is a police, fire, medical, or any other emergency. The purpose of San Francisco's 9-1-1 Emergency Telephone System is to provide the community an immediate response of police, fire, or medical personnel for emergency occurrences. To accomplish this, it is imperative that the calls received on the 9-1-1 line be restricted to those situations that require immediate dispatching of police, paramedic, or fire department personnel. For example, crimes or fires that are in-progress, or medical emergencies.

The San Francisco Police Department district station telephone numbers and emails are not monitored. Questions will be answered in the order we receive them. Station emails are not for making police reports nor for reporting a crime. If you need to make a police report, you can call 415-553-0123 or go to your district police station. **If you have an emergency, please call 9-1-1**.

PARK STATION CONTACTS

Commanding Officer

Captain Christopher Pedrini Christopher.Pedrini@sfgov.org

Day Lieutenant

Lieutenant Kevin Lee Kevin.Lee1@sfgov.org

Day Lieutenant

Lieutenant William Toomey William. Toomey @sfgov.org

Night Lieutenant

Lieutenant John Burke John.Burke@sfgov.org

Night Lieutenant

Lieutenant Carmen Batan Carmen.Batan@sfgov.org

Permits

Officer Paul Davies Paul.Davies@sfgov.org

District 1 Supervisor

Supervisor Connie Chan Chanstaff@sfgov.org

District 2 Supervisor

Supervisor Catherine Stefani Catherine.Stefani@sfgov.org

District 5 Supervisor

Supervisor Dean Preston Prestonstaff@sfgov.org

District 7 Supervisor

Supervisor Myrna Medgar Melgarstaff@sfgov.org

District 8 Supervisor

Supervisor Rafael Mandelman Rafael.Mandelman@sfgov.org

CONTACT INFORMATION

Captain Christopher Pedrini Park Police Station

Commanding Officer 1899 Waller Street

Park Police District San Francisco, CA 94117

415-242-3030 415-242-3000

Emergency Crimes in progress: 911

Number to use if calling 911 from a cell phone: 415-553-8090

SFPD Non Emergency line: **415-553-0123**

Park Station Tip line: **415-731-2865**

Operation Outreach Homeless Issues: 415-309-0806

Park District Permits: Officer Davies: 415-242-3032

SFPD Website www.sfgov.org/police (Includes on-line reporting of Theft, Lost Property, Vandalism, Vehicle Burglary or Tampering, Harassing Phone Calls. The SFPD website also provides crime maps.)

SAFE - 415-553-1984, call to learn more about SAFE, schedule a home assessment or start a neighborhood watch.

311: Call **3-1-1** / TTY: **415-701-2323**.

For any questions or concerns, please contact us at Park Station's email:

sfpdparkstation@sfgov.org